

# Huawei AirEngine 5761-11 Access Point Datasheet

### **Product Overview**

Huawei AirEngine 5761-11 is an indoor AP in compliance with Wi-Fi 6 (802.11ax). It can simultaneously provide services on GHz (2x2 MIMO) and 5 GHz (2x2 MIMO) frequency bands, achieving a device rate of up to 1.775Gbps. Built-in smart antennas of the AP enable Wi-Fi signals to follow users, significantly enhancing users' wireless experiences. Supporting high bandwidth and high concurrency with compact size, facilitating flexible deployment and saving customers' investment. These strengths make AirEngine 5761-11 ideal for scenarios requiring high bandwidth and high-quality network experience, such as small and midsize enterprise offices, hospital, cafes.



AirEngine 5761-11

- Provides services simultaneously on both the 2.4 GHz and 5 GHz bands, at a rate of up to 575Mbps at 2.4 GHz (2x2), 1.2Gbps at 5 GHz (2x2), and 1.775Gbps for the device.
- 1 x GE port.
- Built-in smart antennas to provide precise coverage for STAs, reduce interference, and improve signal quality.
- USB interface can be used for external IoT expansion (supports protocols such as ZigBee, and RFID).
- Supports Bluetooth serial interface-based O&M through built-in Bluetooth and CloudCampus APP, and precise locating of Bluetooth terminals by collaborating with location server.
- Supports the Fat, Fit, and cloud three working modes.

#### □ NOTE

GE electrical port can also support 10M/100M rates.

## **Feature Descriptions**

#### Wi-Fi 6 (802.11ax) standard

- As the latest generation Wi-Fi standards of IEEE 802.11, 802.11ax improves user experience in high-density access scenarios and supports 2.4 GHz and 5 GHz frequency bands.
- UL/DL MU-MIMO on both the 2.4 GHz and 5 GHz frequency bands, allowing an AP to transmit data to and receive data from multiple STAs simultaneously and multiplying the utilization of radio spectrum resources.
- 1024QAM modulation, improving data transmission efficiency by 25% compared with 802.11ac (256QAM).
- UL/DL OFDMA scheduling enables multiple users to receive and send information at the same time, reducing latency and improving network efficiency.
- Spatial reuse (SR) technology uses basic service set (BSS) coloring to enable APs and STAs to distinguish BSSs, minimizing co-channel interference.
- The target wake time (TWT)\* allows APs and STAs to negotiate the sleep and wake time with each other, thereby improving the battery life of the STAs.

#### 

The function and features marked with \* can be implemented through software upgrade. The following describes are the same.

#### **UL/DL MU-MIMO**

The AP supports MU-MIMO and supports a maximum of four spatial streams, two spatial streams at 2.4 GHz (2x2 MIMO) and two spatial streams at 5 GHz (2x2 MIMO). The UL/DL MU-MIMO technology enables an AP to send data to multiple STAs simultaneously, which doubles the radio spectrum resource usage, increases the number of access users and bandwidth, and improves user experience in high-density access scenarios.

#### Smart antenna array technology

The AP equipped with the dual-band smart antenna array and intelligent switchover algorithm can intelligently detect the application environment and access density, achieving more accurate signal coverage and interference suppression. This design helps provide the optimal signal coverage direction and signal quality for each mobile access STA, bringing seamless and smooth wireless network access experience to the users.

#### **High-speed access**

New Wi-Fi 6 technologies such as 1024QAM modulation, more subcarriers, and more efficient Symbol scheduling enable the 2.4 GHz radio rate to reach 0.575 Gbps, the 5 GHz radio rate to reach 1.2 Gbps, and the device rate to reach 1.775 Gbps.

#### **High Density Boost technology**

Huawei uses the following technologies to address challenges in high-density scenarios, including access problems, data congestion, and poor roaming experience:

#### SmartRadio for air interface optimization

- Load balancing during smart roaming: The load balancing algorithm can work during smart roaming for load balancing detection among APs on the network after STA roaming to adjust the STA load on each AP, improving network stability.
- Intelligent DFA technology: The dynamic frequency assignment (DFA) algorithm is used to automatically detect adjacent-channel and co-channel interference, and identify any 2.4 GHz redundant radio. Through automatic inter-AP negotiation, the redundant radio is automatically switched to another mode (dual-5G AP models support 2.4G-to-5G switchover) or is disabled to reduce 2.4 GHz co-channel interference and increase the system capacity.
- Intelligent conflict optimization technology: The dynamic enhanced distributed channel access (EDCA) and airtime scheduling algorithms are used to schedule the channel occupation time and service priority of each user. This ensures that each user is assigned relatively equal time for using channel resources and user services are scheduled in an orderly manner, improving service processing efficiency and user experience.

#### Air interface performance optimization

• In high-density scenarios where many users access the network, increased number of low-rate STAs consumes more resources on the air interface, reduces the AP capacity, and lowers user experience. Therefore, Huawei APs will check the signal strength of STAs during access and rejects access from weak-signal STAs. At the same time, the APs monitor the rate of online STAs in real time and forcibly disconnect low-rate STAs so that the STAs can reassociate with APs that have stronger signals. The terminal access control technology can increase air interface use efficiency and allow access from more users.

#### 5GHz-prior access (band steering)

• The APs support both 2.4GHz and 5GHz frequency bands. The 5GHz-prior access function enables an AP to steer STAs to the 5 GHz frequency band first, which reduces load and interference on the 2.4 GHz frequency band, improving the user experience.

#### Wired and wireless dual security guarantee

To ensure data security, Huawei APs integrate wired and wireless security measures and provide comprehensive security protection.

#### Authentication and encryption for wireless access

• The APs support WEP, WPAWPA2-PSK, WPA3-SAE, WPA/WPA2-PPSK, WPAWPA2/WPA3-802.1x, and WAPI\* authentication/encryption modes to ensure security of the wireless network. The authentication mechanism is used to authenticate user identities so that only authorized users can access network resources. The encryption mechanism is used to encrypt data transmitted over wireless links to ensure that the data can only be received and parsed by expected users.

Analysis on no Wi-Fi interference sources

• Huawei APs can analyze the spectrum of no Wi-Fi interference sources and identify them, including baby monitors, Bluetooth devices, digital cordless phones (at 2.4 GHz frequency band only), wireless audio transmitters (at both the 2.4 GHz and 5 GHz frequency bands), wireless game controllers, and microwave ovens. Coupled with Huawei NCE-Campus, the precise locations of the interference sources can be detected, and the spectrum of them displayed, enabling the administrator to remove the interference in a timely manner.

#### Rogue device monitoring

• Huawei APs support WIDS/WIPS, and can monitor, identify, defend, counter, and perform refined management on the roque devices, to provide security guarantees for air interface environment and wireless data transmission.

#### Wired access authentication and encryption for the AP

• The AP access control ensures validity of APs. The CAPWAP link protection and DTLS/IPsec encryption provide security assurance, improving data transmission security between the AP and the WLAN AC.

#### **Automatic radio calibration**

Automatic radio calibration allows an AP to collect signal strength and channel parameters of surrounding APs and generate an AP topology according to the collected data. Based on the interference caused by authorized APs, rogue APs, and No Wi-Fi APs and their loads, each AP automatically adjusts its transmit power and working channel to make the network operate at the optimal performance. In this way, network reliability and user experience are improved.

#### **Automatic application identification**

Huawei APs support smart application control technology and can implement visualized control on Layer 4 to Layer 7 applications.

#### Traffic identification

• Coupled with Huawei WLAN ACs, the APs can identify over 6000 common applications in various office scenarios. Based on the identification results, policy control can be implemented on user services, including priority adjustment, scheduling, blocking, and rate limiting to ensure efficient bandwidth resource and improve quality of key services.

#### Traffic statistics collection

• Traffic statistics of each application can be collected globally, by SSID, or by user, enabling the network administrator to know application use status on the network. The network administrator or operator can implement visualized control on service applications on smart terminals to enhance security and ensure effective bandwidth control.

#### Leader AP

The leader AP integrates some WLAN AC functions and can be used to manage Fit APs in small- and medium-sized enterprises and stores, implementing WLAN AC-free access not requiring licenses and saving customer investment.

#### **Cloud-based Management**

The AP can be managed via cloud, then no need to deploy a WLAN AC and an authentication server. In cloud-based management mode, abundant authentication functions, such as pre-shared key (PSK) authentication, Portal authentication, SMS authentication, and social media authentication, can be implemented. This mode significantly simplifies the networking and reduces the capital expenditure (CAPEX). In addition, multiple advanced functions, such as online cloud-based network planning, cloud-based deployment, cloud-based inspection, and cloud-based O&M, can be implemented through Huawei cloud management platform. In multi-branch deployment scenarios, cloud APs are pre-configured on the cloud management platform firstly. Then on site, you only need to power on the cloud APs and connect them to switch ports, then scan the QR code to implement AP plug-and-play. Pre-configurations are automatically delivered to devices, greatly shortening the network deployment time. The cloud management platform can monitor the network status, device status, and terminal connection status of all sites of a tenant in a comprehensive and intuitive manner to learn the network and service running status in real time.

## **Basic Specifications**

### Fat/Fit AP mode

Item	Description	
WLAN features	Compliance with IEEE 802.11ax and compatibility with IEEE 802.11a/b/g/n/ac/ac Wave 2	
	Providing 4 spatial streams, achieving up to 1.775Gbps for the device	
	Maximum ratio combining (MRC)	
	Space time block code (STBC)	
	Cyclic Delay Diversity (CDD)/Cyclic Shift Diversity (CSD)	
	Beamforming	
	DL/UL MU-MIMO	
	DL/UL OFDMA	
	Compliance with 1024-QAM and compatibility with 256-QAM/64-QAM/16-QAM/8-QAM/QPSK/BPSK	
	Target wake time (TWT)*	
	Low-density parity-check (LDPC)	
	Frame aggregation, including A-MPDU (Tx/Rx) and A-MSDU (Tx/Rx)	
	802.11 dynamic frequency selection (DFS)	
	Short guard interval (GI) in 20 MHz, 40 MHz, 80 MHz modes	
	Priority mapping and scheduling that are compliant with Wi-Fi multimedia (WMM) to implement priority-based data processing and forwarding. Automatic and manual rate adjustment (the rate is adjusted automatically by default)	
	WLAN channel management and channel rate adjustment	
	NOTE	
	For detailed management channels, see the Country Code & Channel Compliance Table.	
	Automatic channel scanning and interference avoidance	
	Service set identifier (SSID) hiding	
	Signal sustain technology (SST)	
	Unscheduled automatic power save delivery (U-APSD)	
	Control and Provisioning of Wireless Access Points (CAPWAP) in Fit AP mode	
	Extended Service Set (ESS) in Fit AP mode	
	Multi-user CAC	
	802.11k and 802.11v smart roaming	
	802.11r fast roaming (≤ 50 ms)	
Network features	Compliance with IEEE 802.3ab	
	Auto-negotiation of the rate and duplex mode and automatic switchover between the Media Dependent Interface (MDI) and Media Dependent Interface Crossover (MDI-X)	
	Compliance with IEEE 802.1q	
	SSID-based VLAN assignment	
	VLAN trunk on uplink Ethernet ports	
	Management channel of the AP uplink port in tagged and untagged mode	
	DHCP client, obtaining IP addresses through DHCP	
	Tunnel data forwarding and direct data forwarding	
	Application identification and QoS classification when AP local forwarding (also called direct forwarding), which can significantly improve voice quality for applications such as Skype, QQ, and WeChat	

Item	Description	
	STA isolation in the same VLAN	
	IPv4/IPv6 Access control lists (ACLs)	
	Link Layer Discovery Protocol (LLDP)	
	Uninterrupted service forwarding upon CAPWAP channel disconnection in Fit AP mode	
	Unified authentication on the AC in Fit AP mode	
	AC dual-link backup in Fit AP mode	
	Network Address Translation (NAT) in Fat AP mode	
	IPv6 in Fit AP mode	
	Soft Generic Routing Encapsulation (GRE)	
	IPv6 Source Address Validation Improvements (SAVI)	
	Multicast Domain Name Service (mDNS) gateway protocol	
QoS features	Priority mapping and scheduling that are compliant with Wi-Fi multimedia (WMM) to implement priority-based data processing and forwarding	
	WMM parameter management for each radio	
	WMM power saving	
	Priority mapping for upstream packets and flow-based mapping for downstream packets	
	Queue mapping and scheduling	
	User-based bandwidth limiting	
	Adaptive bandwidth management (automatic bandwidth adjustment based on the user quantity and radio environment) to improve user experience	
	Airtime scheduling	
	Air interface HQoS scheduling	
Security features	Open system authentication	
	WEP authentication/encryption using a 64-bit, 128-bit, 152-bit or 192-bit encryption key	
	WPA2-PSK authentication and encryption (WPA2 personal edition)	
	WPA2-802.1X authentication and encryption (WPA2 enterprise edition)	
	WPA3-SAE authentication and encryption (WPA3 personal edition)	
	WPA3-802.1X authentication and encryption (WPA3 enterprise edition)	
	WPA-WPA2 hybrid authentication	
	WPA2-WPA3 hybrid authentication	
	WPA2-PPSK authentication and encryption in Fit AP mode	
	WAPI <sup>*</sup> authentication and encryption	
	Wireless intrusion detection system (WIDS) and wireless intrusion prevention system (WIPS), including rogue device detection and countermeasure, attack detection and dynamic blacklist, and STA/AP blacklist and whitelist	
	802.1x authentication, MAC address authentication, and Portal authentication	
	DHCP snooping	
	Dynamic ARP Inspection (DAI)	
	IP Source Guard (IPSG)	
	802.11w Protected Management Frames (PMFs)	
	IPsec/DTLS hardware encryption	
Maintenance features	Unified management and maintenance on the AC in Fit AP mode	
	Automatic login and configuration loading, and plug-and-play (PnP) in Fit AP mode	
	Batch upgrade in Fit AP mode	
	Telnet	

Item	Description
	STelnet using SSH v2 SFTP using SSH v2 Remote wireless O&M through the Bluetooth console port Web local AP management through HTTP or HTTPS in Fat AP mode Real-time configuration monitoring and fast fault location using the NMS SNMP v1/v2/v3 in Fat AP mode System status alarm Network Time Protocol (NTP) in Fat AP mode
BYOD	The AP supports bring your own device (BYOD) only in Fit AP mode.  Identifies the device type according to the organizationally unique identifier (OUI) in the MAC address  Identifies the device type according to the user agent (UA) information in an HTTP packet Identifies the device type according to DHCP options  The RADIUS server delivers packet forwarding, security, and QoS policies according to the device type carried in the RADIUS authentication and accounting packets
Location service	NOTE  The AP supports the locating service only in Fit AP mode.  STA location  Working with the location server to locate rogue devices  Bluetooth location
Spectrum analysis	NOTE  The AP supports spectrum analysis only in Fit AP mode.  Identification of multiple interference sources including Bluetooth devices, microwave ovens, cordless phones, ZigBee devices, game controllers, 2.4 GHz/5 GHz wireless video and audio devices, and baby monitors  Working with the location server to locate interference sources and perform spectrum analysis on them

## Cloud-based management mode

Item	Description		
WLAN features	Compliance with IEEE 802.11ax and compatibility with IEEE 802.11a/b/g/n/ac/ac Wave 2		
	Providing 4 spatial streams, achieving up to 1.775Gbps for the device		
	Maximum ratio combining (MRC)		
	Space time block code (STBC)		
	Cyclic Delay Diversity (CDD)/Cyclic Shift Diversity (CSD)		
	Beamforming		
	DL/UL MU-MIMO		
	DL/UL OFDMA		
	Compliance with 1024-QAM and compatibility with 256-QAM/64-QAM/16-QAM/8-QAM/QPSK/BPSK		
	Low-density parity-check (LDPC)		
	Frame aggregation, including A-MPDU (Tx/Rx) and A-MSDU (Tx/Rx)		
	802.11 dynamic frequency selection (DFS)		
	Priority mapping and scheduling that are compliant with Wi-Fi multimedia (WMM) to implement		

Item	Description
	priority-based data processing and forwarding. Automatic and manual rate adjustment (the rate is adjusted automatically by default)  WLAN channel management and channel rate adjustment  NOTE  For detailed management channels, see the Country Code & Channel Compliance Table.  Automatic channel scanning and interference avoidance  Service set identifier (SSID) hiding  Signal sustain technology (SST)  Unscheduled automatic power save delivery (U-APSD)
Network features	Compliance with IEEE 802.3ab  Auto-negotiation of the rate and duplex mode and automatic switchover between the Media Dependent Interface (MDI) and Media Dependent Interface Crossover (MDI-X)  Compliance with IEEE 802.1q  SSID-based VLAN assignment  DHCP client, obtaining IP addresses through DHCP  STA isolation in the same VLAN  Access control lists (ACLs)  Unified authentication on the Cloud management platform  Network Address Translation (NAT)
QoS features	Priority mapping and scheduling that are compliant with Wi-Fi multimedia (WMM) to implement priority-based data processing and forwarding  WMM parameter management for each radio  WMM power saving  Priority mapping for upstream packets and flow-based mapping for downstream packets  Queue mapping and scheduling  User-based bandwidth limiting  Airtime scheduling  Air interface HQoS scheduling
Security features	Open system authentication WEP authentication/encryption using a 64-bit, 128-bit, 152-bit or 192-bit encryption key WPA2-PSK authentication and encryption (WPA2 personal edition) WPA2-802.1X authentication and encryption (WPA2 enterprise edition) WPA3-SAE authentication and encryption (WPA3 personal edition) WPA3-802.1X authentication and encryption (WPA3 enterprise edition) WPA-WPA2 hybrid authentication WPA2-WPA3 hybrid authentication 802.1x authentication, MAC address authentication, and Portal authentication DHCP snooping Dynamic ARP Inspection (DAI) IP Source Guard (IPSG)
Maintenance features	Unified management and maintenance on the Cloud management platform Automatic login and configuration loading, and plug-and-play (PnP) Batch upgrade Telnet

Item	Description
	STelnet using SSH v2
	SFTP using SSH v2
	Remote wireless O&M through the Bluetooth console port
	Web local AP management through HTTP or HTTPS
Real-time configuration monitoring and fast fault location using the NMS	
	System status alarm
	Network Time Protocol (NTP)

## **Technical Specifications**

Item		Description	
Technical specifications	Dimensions (Diameter × Height)	Ф220×50mm	
	Weight	1.05 kg	
	Interface type	1 x 10M/100M/1GE (RJ-45) 1 x USB	
	Bluetooth	BLE 5.0	
	LED indicator	Indicates the power-on, startup, running, alarm, and fault states of the system.	
Power specifications	Power input	<ul> <li>DC: 12V±10%</li> <li>PoE power supply: In compliance with 802.3at/af</li> <li>NOTE</li> <li>When 802.3af power is supplied, the AP will operate with restrictions, for example the USB port is disabled, and the details refer to the Specification Query Tool.</li> </ul>	
	Maximum power consumption	15.3 W (excluding USB )  NOTE  The actual maximum power consumption depends on local laws and regulations.	
Environmental specifications	Operating temperature	-10°C to +50°C	
specifications	Storage temperature	-40°C to +70°C	
	Operating humidity	5% to 95% (non-condensing)	
	Altitude	-60 m to +5000 m	
	Atmospheric pressure	53 kPa to 106 kPa	
Radio specifications	Antenna type	Built-in smart antennas	
	Antenna gain	<ul> <li>2.4GHz: 4dBi</li> <li>5GHz: 5dBi</li> <li>NOTE <ul> <li>The gains above are the single-antenna peak gains.</li> <li>The equivalent antenna gain after all 2.4 GHz or 5 GHz antennas are combined is 2 dBi in 2.4 GHz or 3 dBi in 5 GHz.</li> </ul> </li> </ul>	

Item		Description
	Maximum number of SSIDs for each radio	≤ 16
	Maximum number of users	≤ 1024 (512/Radio)  NOTE  The actual number of users varies according to the environment.
	Maximum transmit power	2.4GHz: 27dBm (combined power)  5GHz: 27dBm (combined power)  NOTE  The actual transmit power depends on local laws and regulations.
	Power increment	1 dBm
	<ul> <li>802.11n         <ul> <li>20 MHz: 3</li> <li>40 MHz: 1</li> </ul> </li> <li>802.11ax         <ul> <li>20 MHz: 3</li> <li>40 MHz: 1</li> </ul> </li> <li>5 GHz (5.18 GHz to 5.825 GHz)</li> <li>802.11a         <ul> <li>20 MHz: 13</li> <li>802.11n</li> <li>20 MHz: 13</li> <li>40 MHz: 6</li> </ul> </li> <li>802.11ac         <ul> <li>20 MHz: 13</li> <li>40 MHz: 6</li> <li>80 MHz: 3</li> </ul> </li> <li>802.11ax         <ul> <li>20 MHz: 13</li> <li>40 MHz: 6</li> <li>80 MHz: 3</li> </ul> </li> <li>Romand MHz: 6</li> <li>80 MHz: 3</li> <li>Romand MHz: 6</li> <li>80 MHz: 3</li> <li>Romand MHz: 6</li> <li>80 MHz: 3</li> <li>Romand MHz: 6</li> </ul> <li>80 MHz: 3</li> <li>Romand MHz: 6</li> <li>80 MHz: 3</li> <li>Romand MHz: 6</li> <li>80 MHz: 3</li> <li>Receiver sensitivity</li> <li>2.4 GHz 802.11b: -100dBm/1Mbit/s;-96dBm/2Mb 94dBm/5.5Mbit/s;-91dBm/11Mbit/s;-96dBm/2Mb 94dBm/5.5Mbit/s;-91dBm/11Mbit/s;</li>	- 20 MHz: 3 - 40 MHz: 1  • 802.11ax - 20 MHz: 3 - 40 MHz: 1  5 GHz (5.18 GHz to 5.825 GHz)  • 802.11a - 20 MHz: 13 - 802.11n - 20 MHz: 13 - 40 MHz: 6  • 802.11ac - 20 MHz: 13 - 40 MHz: 6 - 80 MHz: 3  • 802.11ax - 20 MHz: 13 - 40 MHz: 6 - 80 MHz: 3  • 802.11ax - 10 MHz: 13 - 10 MHz: 15 - 10
	Receiver sensitivity	94dBm/5.5Mbit/s;-91dBm/11Mbit/s;

Item	Description
	79dBm/MCS13; -77dBm/MCS14; -75dBm/MCS15;  2.4GHz 802.11n(HT40): -93dBm/MCS0;-91dBm/MCS1;- 89dBm/MCS2;-86dBm/MCS3;-82dBm/MCS4;-79dBm/MCS5;- 77dBm/MCS6;-75dBm/MCS7; -92dBm/MCS8; -90dBm/MCS9; -88dBm/MCS10; -85dBm/MCS11; -81dBm/MCS12; - 78dBm/MCS13; -76dBm/MCS14; -74dBm/MCS15;  2.4GHz 802.11ac(VHT20): -95dBm/MCS0NSS1;- 93dBm/MCS1NSS1;-90dBm/MCS2NSS1;- 87dBm/MCS3NSS1;-84dBm/MCS4NSS1;- 80dBm/MCS5NSS1;-78dBm/MCS6NSS1;- 77dBm/MCS7NSS1;-73dBm/MCS8NSS1;- 94dBm/MCS0NSS2;-92dBm/MCS1NSS2;- 89dBm/MCS2NSS2;-86dBm/MCS3NSS2;- 83dBm/MCS4NSS2;-79dBm/MCS5NSS2;-
	77dBm/MCS6NSS2;-76dBm/MCS7NSS2;- 72dBm/MCS8NSS2;  2.4GHz 802.11ac(VHT40): -92dBm/MCS0NSS1;- 90dBm/MCS1NSS1;-89dBm/MCS2NSS1;- 86dBm/MCS3NSS1;-83dBm/MCS4NSS1;- 78dBm/MCS5NSS1;-77dBm/MCS6NSS1;- 76dBm/MCS7NSS1;-72dBm/MCS8NSS1;- 69dBm/MCS9NSS1; -91dBm/MCS0NSS2;- 89Bm/MCS1NSS2;-88dBm/MCS2NSS2;- 85dBm/MCS3NSS2;-82dBm/MCS4NSS2;- 77dBm/MCS5NSS2;-76dBm/MCS6NSS2;- 75dBm/MCS7NSS2;-71dBm/MCS8NSS2; -
	68dBm/MCS9NSS2;  2.4GHz 802.11ax(HT20): 95dBm/MCS0NSS1;- 92dBm/MCS1NSS1;-90dBm/MCS2NSS1;- 87dBm/MCS3NSS1;-84dBm/MCS4NSS1;- 79dBm/MCS5NSS1;-77dBm/MCS6NSS1;- 76dBm/MCS7NSS1;-72dBm/MCS8NSS1;- 70dBm/MCS9NSS1;-66dBm/MCS10NSS1;- 64dBm/MCS11NSS1;-94dBm/MCS0NSS2;- 91dBm/MCS1NSS2;-89dBm/MCS2NSS2;- 86dBm/MCS3NSS2;-83dBm/MCS4NSS2;- 78dBm/MCS5NSS2;-76dBm/MCS6NSS2;- 75dBm/MCS7NSS2;-71dBm/MCS8NSS2;- 69dBm/MCS9NSS2;-65dBm/MCS10NSS2;- 63dBm/MCS11NSS2;
	<ul> <li>2.4GHz 802.11ax(HT40): -93dBm/MCS0NSS1;- 91dBm/MCS1NSS1;-89dBm/MCS2NSS1;- 86dBm/MCS3NSS1;-82dBm/MCS4NSS1;- 78dBm/MCS5NSS1;-77dBm/MCS6NSS1;- 75dBm/MCS7NSS1;-71dBm/MCS8NSS1;- 70dBm/MCS9NSS1;-66dBm/MCS10NSS1;- 64dBm/MCS11NSS1;-92dBm/MCS0NSS2;- 90dBm/MCS1NSS2;-88dBm/MCS2NSS2;- 85dBm/MCS3NSS2;-81dBm/MCS4NSS2;- 77dBm/MCS5NSS2;-76dBm/MCS6NSS2;- 74dBm/MCS7NSS2;-70dBm/MCS8NSS2;- 69dBm/MCS9NSS2;-65dBm/MCS10NSS2;- 63dBm/MCS11NSS2;</li> </ul>
	<ul> <li>5GHz 802.11a: -94dBm/6;-93dBm/9;-92dBm/12;-90dBm/18;-85dBm/24;-83dBm/36;-79dBm/48;-78dBm/54;</li> <li>5GHz 802.11n(HT20): -95dBm/MCS0;-93dBm/MCS1;-91dBm/MCS2;-88dBm/MCS3;-85dBm/MCS4;-80dBm/MCS5;-79dBm/MCS6;-77dBm/MCS7;-94dBm/MCS8;-92dBm/MCS9;-90dBm/MCS10;-87dBm/MCS11;-84dBm/MCS12;-79dBm/MCS13;-78dBm/MCS14;-76dBm/MCS15;</li> <li>5GHz 802.11n(HT40): -92dBm/MCS0;-91dBm/MCS1;-</li> </ul>
	88dBm/MCS2;-85dBm/MCS3;-82dBm/MCS4;-77dBm/MCS5;-76dBm/MCS6;-74dBm/MCS7;-91dBm/MCS8;-90dBm/MCS9;-87dBm/MCS10;-84dBm/MCS11;-81dBm/MCS12;-76dBm/MCS13;-75dBm/MCS14;-73dBm/MCS15;  • 5GHz 802.11ac(VHT20): -94dBm/MCS0NSS1;-93dBm/MCS1NSS1;-90dBm/MCS2NSS1;-88dBm/MCS3NSS1;-85dBm/MCS4NSS1;-

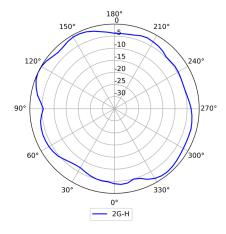
81dbm/MCS8NSS1; -79dbm/MCS8NSS1; - 93dbm/MCS0NSS1; -92dbm/MCS8NSS1; - 93dbm/MCS0NSS1; -92dbm/MCS8NSS1; - 93dbm/MCS0NSS1; -92dbm/MCS8NSS1; - 84dbm/MCS4NSS1; -80dbm/MCS8NSS1; - 84dbm/MCS6NSS1; -80dbm/MCS8NSS1; - 78dbm/MCS6NSS1; -78dbm/MCS8NSS1; - 90dbm/MCS1NSS1; -88dbm/MCS3NSS1; - 90dbm/MCS1NSS1; -88dbm/MCS2NSS1; - 90dbm/MCS1NSS1; -88dbm/MCS2NSS1; - 84dbm/MCS3NSS1; -28dbm/MCS8NSS1; - 78dbm/MCS8NSS1; -78dbm/MCS8NSS1; - 78dbm/MCS8NSS1; -91dbm/MCS8NSS1; - 84dbm/MCS8NSS1; -91dbm/MCS8NSS1; - 84dbm/MCS8NSS1; -91dbm/MCS8NSS1; - 84dbm/MCS8NSS1; -81dbm/MCS8NSS1; - 84dbm/MCS8NSS1; -84dbm/MCS8NSS1; - 84dbm/MCS8NSS1; -8dbm/MCS8NSS1; - 84dbm/MCS8NSS1; - 84dbm/M
86dBm/MCS1NSS1;-84dBm/MCS2NSS1;- 81dBm/MCS3NSS1;-78dBm/MCS4NSS1;- 73dBm/MCS5NSS1;-72dBm/MCS6NSS1;- 71dBm/MCS7NSS1;-67dBm/MCS8NSS1;- 65dBm/MCS9NSS1;-61dBm/MCS10NSS1;- 59dBm/MCS11NSS1;-87dBm/MCS0NSS1;- 85dBm/MCS1NSS1;-83dBm/MCS2NSS1;- 80dBm/MCS3NSS1;-77dBm/MCS4NSS1;-

Item	Description
	58dBm/MCS11NSS1;

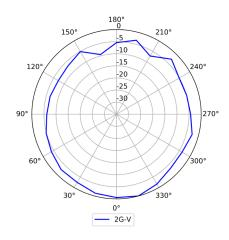
## **Standards Compliance**

Item	Description		
Safety standards	UL 62368-1 EN 62368-1 IEC 62368-1	GB 4943 EN 60950-1 UL 60950-1	CAN/CSA 22.2 No.60950-1 IEC 60950-1
Radio standards	ETSI EN 300 328 ETSI EN 301 893	RSS-210	AS/NZS 4268
EMC standards	EN 301 489-1 EN 301 489-17 ETSI EN 60601-1-2 FCC Part 15 ICES-003 YD/T 1312.2-2004	ITU k.20 GB 9254 GB 17625.1 AS/NZS CISPR22 EN 55022	EN 55024 CISPR 22 CISPR 24 IEC61000-4-6 IEC61000-4-2
IEEE standards	IEEE 802.11a/b/g IEEE 802.11n IEEE 802.11ac IEEE 802.11ax	IEEE 802.11h IEEE 802.11d IEEE 802.11e IEEE 802.11k	IEEE 802.11v IEEE 802.11w IEEE 802.11r
Security standards	<ul> <li>802.11i, Wi-Fi Protected Access 2(WPA2), WPA, WPA2, WPA2-Enterprise, WPA2-PSK, WPA3, WAPI*</li> <li>802.1X</li> <li>Advanced Encryption Standards(AES), Temporal Key Integrity Protocol(TKIP), WEP, Open</li> <li>EAP Type(s)</li> </ul>		
EMF	CENELEC EN 62311 CENELEC EN 50385	OET65 RSS-102	FCC Part1&2 FCC KDB Series
RoHS	Directive 2002/95/EC & 2011/65/EU		
Reach	Regulation 1907/2006/EC		
WEEE	Directive 2002/96/EC & 2012/19/EU		

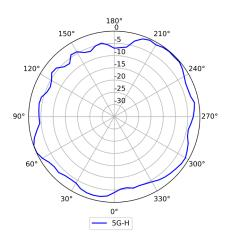
## **Antennas Pattern**



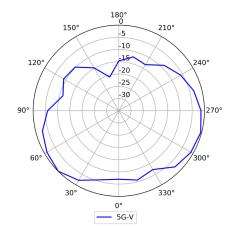
2.4G (Horizontal)



2.4G (Vertical)



5G (Horizontal)



5G (Vertical)

## **More Information**

For more information about Huawei WLAN products, visit <a href="http://e.huawei.com">http://e.huawei.com</a> or contact us in the following ways:

- Global service hotline: http://e.huawei.com/en/service-hotline
- Logging in to the Huawei Enterprise technical support web: http://support.huawei.com/enterprise/
- Sending an email to the customer service mailbox: support\_e@huawei.com

#### Copyright © Huawei Technologies Co., Ltd. 2021. All rights reserved.

No part of this document may be reproduced or transmitted in any form or by any means without prior written consent of Huawei Technologies Co., Ltd.

#### **Trademarks and Permissions**

HUAWEI and other Huawei trademarks are trademarks of Huawei Technologies Co., Ltd.

All other trademarks and trade names mentioned in this document are the property of their respective holders.

#### **Notice**

The purchased products, services and features are stipulated by the contract made between Huawei and the customer. All or part of the products, services and features described in this document may not be within the purchase scope or the usage scope. Unless otherwise specified in the contract, all statements, information, and recommendations in this document are provided "AS IS" without warranties, guarantees or representations of any kind, either express or implied.

The information in this document is subject to change without notice. Every effort has been made in the preparation of this document to ensure accuracy of the contents, but all statements, information, and recommendations in this document do not constitute a warranty of any kind, express or implied.

#### Huawei Technologies Co., Ltd.

Address: Huawei Industrial Base Bantian, Longgang Shenzhen 518129 People's Republic of China

Website:www.huawei.com